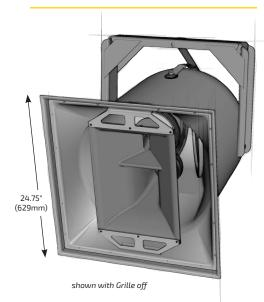
R SERIES

Premium Music

R2-94MAX

HIGH OUTPUT FULL-RANGE 90° x 40° WEATHER-RESISTANT LOUDSPEAKER



APPLICATIONS

MAIN PA ELEMENT

Arenas · Stadiums · Racetracks · Amusement Parks Themed Entertainment Facilities · Fairgrounds Rodeos · Air Shows · Convention Centers Multipurpose Indoor and Outdoor Venues

DESCRIPTION

The R2-94MAX is a three-way, full-range louds peaker system designed to provide "No Compromises" premium music reproduction at very high output levels, and also improves the legendary R2 voice projection and intelligibility capabilities. It is designed with the same materials and construction as the standard R2 for extreme weather resistance, and can withstand long-term exposure to tough environmental conditions.

The R2-MAX is constructed with premium components in a biamp format to maximally optimize its performance. It uses a 1.4" exit HF compression driver that features a copper shorting ring and hybrid diaphragm to reduce resonances while maintaining excellent HF extension. Operated with a high crossover frequency, the large HF driver maintains very high headroom, delivering effortless performance. The dual, high power 12" LF drivers feature an aluminum demodulation ring for very clean, low distortion performance. The midrange features a higher performance version of the legendary low compression ratio M200 2" exit compression driver, achieving 3dB greater output with extremely low distortion. The passive MF/HF horn signal aligns the drivers for the best possible music and speech performance. The result is an excellent loudspeaker system that is capable of exceeding expectations in any application.

FEATURES

- Modern stadium loudspeaker, designed to meet the needs of today's sporting venues for superb
 musicality, excellent speech intelligibility and very high output
- Signal aligned passive MF/HF horn coaxially mounted in front of electronically signal aligned LF drivers
- Large format 1.4" exit HF, high output M200HP, and premium high output LF drivers
- High sensitivity and very high output (134 dB max), with flat extended frequency response

| TECHNICAL SPECIFICATIONS ¹ | | | |
|---|--|--------------------------|--------------------------------|
| Operating Mode | Biamp with DSP (Passive MF/HF) | | |
| Operating Environment | Indoor / Continuous outdoor direct exposure | | |
| Operating Range ² | 73 Hz to 22.4 kHz | | |
| Nominal Beamwidth (H x V) | 90°x 40° | | |
| Transducers | LF –2 x 12" inherently weather-resistant cones with 3" voice coil, neodymium motor and aluminum demodulation ring MF - 1 x 2" exit, M200HP compression, 3.5" diaphragm, 2.2" Voice coil, high temp non-metallic diaphragm HF – 1 x 1.4" exit compression, 2.87" voice coil, copper shorting ring, titanium diaphragm with mylar surround | | |
| Continuous Power Handling ³ | LF | 98V | 1200W @ 8 ohms (4800W peak) |
| @ Nominal Impedance | MF/HF | 53V | 350W @ 8 ohms (1400W peak) |
| Nominal Sensitivity ⁴ | LF MF/HF | @ 1W 103 dB 106 dB | e 2.83V 103 dB 106 dB |
| Nominal Maximum SPL ⁵ (Whole Space) | LF MF/HF | Peak 140 dB 137 dB | Continuous 134 dB 131 dB |
| Equalized Sensitivity ⁶ | System | @ 1W 103 dB | @ 2.83V 103 dB |
| Equalized Maximum SPL ⁷ | System | Peak 140 dB | Continuous 134 dB |
| Recommended Amplifiers | LF 1200W - 2400W @ 8 ohms, (98V - 139V) MF/HF 350W - 700W @ 8 ohms, (35V - 49V) | | |
| PHYSICAL | | | |
| Input Connection | 2 x 12' (3.6 m) 16-2 SJOW cables | | |
| Mounting Provisions | (5) 1/2"-13 threaded rigging points, Steel zinc-rich epoxy dual-layer powder-coated bracket with (2) aluminum aiming straps to secure angle | | |
| Environmental | IP55 per IEC 60529, conforms with MIL-STD-810G | | |
| Dimensions H x W x D | 24.75" x 24.75" x 30.75" (629 x 629 x 781 mm) | | |
| Weight | 92 lbs (42.2 kg) loudspeaker only 115 lbs (52.2 kg) loudspeaker and yoke | | |
| Finish | Refer to the Technical Drawing (page 4) | | |
| OPTIONS | | | |
| Configure-to-Order (CTO) | Custom color: Exterior grade paint finish, customer defined RAL# Custom cable length and gauge | | |

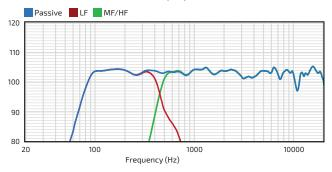
Community strives to improve its products on a continual basis. Specifications are therefore subject to change without notice.

R2-94MAX

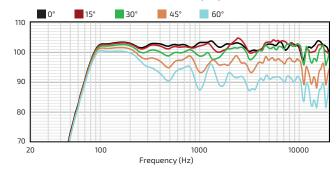
HIGH OUTPUT FULL-RANGE 90° x 40° WEATHER-RESISTANT LOUDSPEAKER

Community[®]

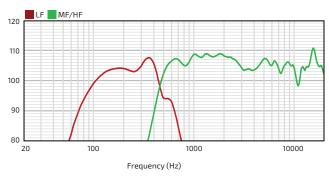
AXIAL PROCESSED RESPONSE (dB)8



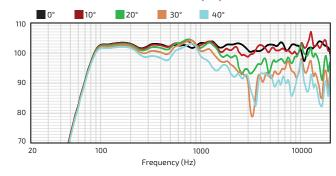
HORIZONTAL OFF-AXIS RESPONSE (dB)10



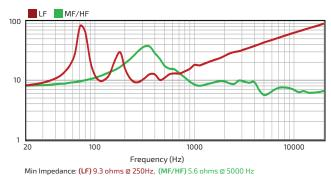
AXIAL SENSITIVITY (dB SPL)9



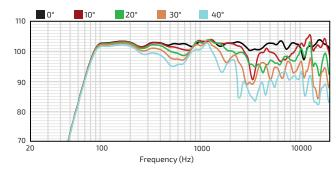
VERTICAL OFF-AXIS UP RESPONSE (dB)10



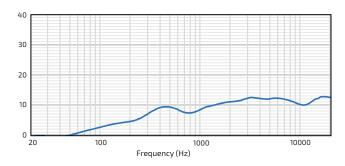
IMPEDANCE (Ohms)



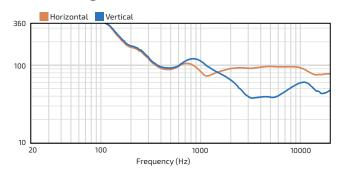
VERTICAL OFF-AXIS DOWN RESPONSE (dB)10



DIRECTIVITY INDEX (dB)11



BEAMWIDTH (Degrees)¹²

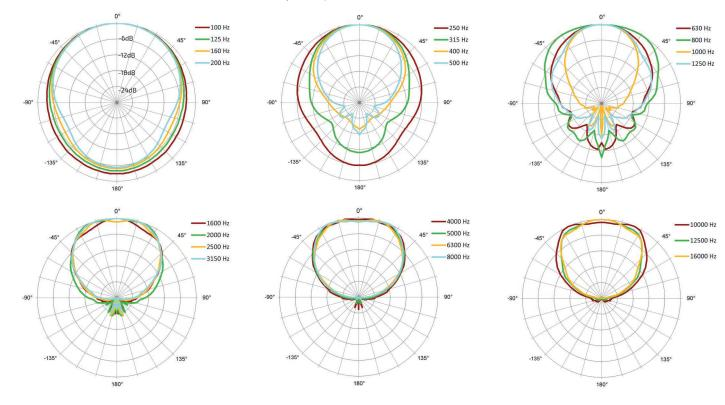


R2-94MAX

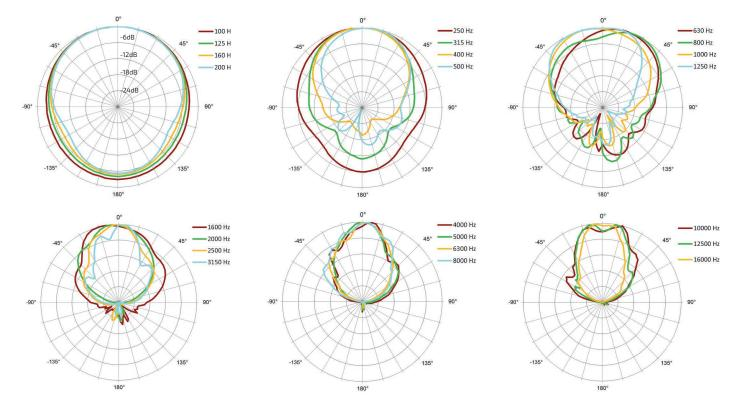
HIGH OUTPUT FULL-RANGE 90° × 40° WEATHER-RESISTANT LOUDSPEAKER

Community®

HORIZONTAL POLAR DATA (30dB Scale, 6dB per major division)



VERTICAL POLAR DATA (30dB Scale, 6dB per major division)



R SERIES Premium Music

R2-94MAX

HIGH OUTPUT FULL-RANGE 90° × 40° WEATHER-RESISTANT LOUDSPEAKER

Community[®]

TECHNICAL DRAWING / DIMENSIONS / FINISH

HxWxD

24.75" x 24.75" x 30.75" (629 x 629 x 781 mm)

Unit Weight

92 lbs (42.2 kg) loudspeaker only 115 lbs (52.2 kg) loudspeaker and yoke **Shipping Weight** 125 lbs (56.7 kg)

Grille:

3-layer Weather-Stop™ with polyester mesh, foam, zinc-rich epoxy dual-layer powder-coated perforated steel color-matched to enclosure

> 13.5" (343 mm)

Enclosure / Finish

Hand-laminated multilayer fiberglass with paintable light grey gel-coat (RAL# 7038)

8' (203 mm) 8" (203 mm) Center of Note: Cabinets are hand-laminated and measurements Gravity vary slightly due to the thickness of the fiberglass. Dimensions shown should not be used to fabricate hanging fixtures. Mounting points are approximate. Ø.53" (Ø13.5 mm) typ. Тор 30.75" (781 mm) 24.75" (629 mm) 12.38" Yoke 17.25 4 (314 mm) (438 mm) 15.43" (392 mm) 12.38" (314 mm)24.75" 0 (629 mm) ጠ Center of Gravity Center of Gravity (5) 1/2"-13 Threaded Inserts Rear Sides Front

ARCHITECTURAL SPECIFICATIONS

The loudspeaker system shall be a horn-loaded, three-way, full-range triaxial design with two 12" inherently weather-resistant neodymium low frequency drivers on a bass horn, one 2" exit Ferrofluid-cooled midrange compression driver with a nonmetallic diaphragm and one 1.4" exit HF driver with a titanium/mylar hybrid diaphragm mounted on respective fiberglass horns built within the bass horn. MF/HF drivers shall be connected to an integral passive crossover with a crossover frequency of 3300 Hz, the electronic biamp LF/MF crossover frequency shall be at 450 Hz. The biamp input connection shall be two 16-2 12 ft. (3.6 m) SJOW cables with stripped ends, one for LF and one for MF/HF. The loudspeaker enclosure shall be an integral double-wall weather-sealed light grey fiberglass bell with a three-layer weather-resistant grille. The steel grille shall be powder-coated with a proprietary zinc-rich epoxy dual-layer powder-coating process color-matched to the enclosure. A steel yoke powder-coated with the same proprietary process, and color-matched, shall be included with the system. The system shall have an IEC 60529 IP rating of IP55W with a minimum 5-degree downward aiming angle. There shall be five 1/2"-13 threaded mounting points. The system shall have an operating range of 73 Hz to 22.4 kHz (-10 dB), LF input capability of 98V, an LF sensitivity of 103 dB at 1W/1m (80 Hz - 600 Hz) with a nominal impedance of 8 ohms; MF/HF shall have an input capability of 53V, an MF/HF sensitivity of 106 dB at 1W/1m (437 Hz - 22.4 kHz) with a nominal impedance of 8 ohms. The nominal dispersion shall be 90°H x 40°V. The loudspeaker shall be 24.75 in. (629 mm) H x 24.75 in. (629 mm) W x 30.75 in. (781 mm) D and weigh 92 lbs (42.2 kg).

Community®

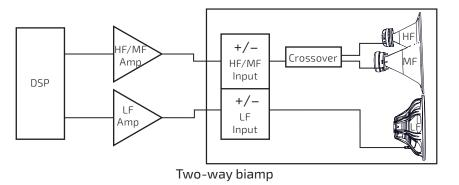
R SERIES


Premium Music

R2-94MAX

HIGH OUTPUT FULL-RANGE 90° × 40° WEATHER-RESISTANT LOUDSPEAKER

CONNECTION DIAGRAMS





Cable Connections

NOTES

- 1. PERFORMANCE SPECIFICATIONS All measurements are taken indoor using a timewindowed and processed signal to eliminate room effects, approximating an anechoic environment, a distance of 6.0 m. All acoustic specifications are rounded to the nearest whole number. An external DSP with settings provided by Community Professional Loudspeakers is required to achieve the specified performance; further performance gains can be realized using Community's dSPEC226 loudspeaker processor with FIR power response optimization.
- 2. OPERATING RANGE The frequency range in which the on-axis processed response remains within 10dB of the average SPL.
- 3. CONTINUOUS POWER HANDLING Maximum continuous input voltage (and the equivalent power rating, in watts, at the stated nominal impedance) that the system can withstand, without damage, for a period of 2 hours using an EIA-426-B defined spectrum; with recommended signal processing and protection filters.
- 4. NOMINAL SENSITIVITY Averaged SPL over the operating range with an input voltage that would produce 1 Watt at the nominal impedance and the averaged SPL over the operating range with a fixed input voltage of 2.83V, respectively; swept sine wave axial measurements with no external processing applied in whole space, except where indicated.

Community Professional Loudspeakers 333 East Fifth Street, Chester, PA 19013-4511 USA Phone (610) 876-3400 • Fax (610) 874-0190 www.communitypro.com • info@communitypro.com

- 5. NOMINAL MAXIMUM SPL Calculated based on nominal / peak power handling, respectively, and nominal sensitivity; exclusive of power compression.
- 6. EQUALIZED SENSITIVITY The respective SPL levels produced when an EIA-426-B signal is applied to the equalized loudspeaker system at a level which produces a total power of 1 Watt, in sum, to the loudspeaker subsections and also at a level which produces a total voltage, in sum, of 2.83V to the loudspeaker subsections, respectively; each referenced to a distance of 1 meter.
- 7. EQUALIZED MAXIMUM SPL The SPL produced when an EIA-426-B signal is applied to the equalized loudspeaker system, at a level which drives at least one subsection to its rated continuous input voltage limit, referenced to a distance of 1 meter. The peak SPL represents the 2:1 (6dB) crest factor of the EIA-426-B test signal.
- AXIAL PROCESSED RESPONSE The on-axis variation in acoustic output level with frequency of the complete loudspeaker system with recommended signal processing applied.
 1/6 octave Gaussian smoothing applied.
- 9. AXIAL SENSITIVITY The on-axis variation in acoustic output level with frequency for a 1 Watt swept sine wave, referenced to 1 meter with no signal processing. 1/6 octave Gaussian smoothing applied.

- 10. HORIZONTAL / VERTICAL OFF-AXIS RESPONSES The loudspeaker's magnitude response at various angles off-axis, with recommended signal processing applied in the operating mode which utilizes the largest number of individually amplified pass bands. 1/6 octave Gaussian smoothing applied.
- 11. DIRECTIVITY INDEX The ratio of the on-axis SPL squared to the mean squared SPL at the same distance for all points within the measurement sphere for each given frequency; expressed in dB. 1/6 octave Gaussian smoothing applied.
- 12. BEAMWIDTH The angle between the -6dB points in the polar response of the loudspeaker when driven in the operating mode which utilizes the largest number of individually amplified pass bands. 1/6 octave Gaussian smoothing applied.

Data presented on this spec sheet represents a selection of the basic performance specifications for the model. These specifications are intended to allow the user to perform a fair, straightforward evaluation and comparison with other loudspeaker spec sheets. For a detailed analysis of this loudspeaker's performance please download the GLL file and/ or the CLF file from our website: communitypro.com

CAUTION: Installation of loudspeakers should only be performed by trained and qualified personnel. It is strongly recommended that a licensed and certified professional structural engineer approve the mounting design.