



#### **APPLICATIONS**

- Convention centers, exhibit halls
- Corporate training rooms, ballrooms
- Athletic venues, sports facilities, health clubs
- · Houses of worship
- · Malls, airports

### **FEATURES**

- · High intelligibility with exceptional uniform coverage
- · Consistent, wide dispersion up to 16 kHz
- True coaxial loudspeakers with HF compression drivers
- Tru-Phase<sup>™</sup> high-frequency waveguide
- Patented Carbon Ring Cone Technology™
- Spring loaded Drop-Stop<sup>™</sup> installation assistant tabs support the back can on the included rails and C-ring to simplify installation
- Uniquely designed tile bridge support rails and snap-on C-ring support plates prevent sag
- Twist-Assist™ loudspeaker face retainer tabs for fast and easy installation
- ¾-inch and 1-inch knock-outs on the sides of the back can
- External loop-through Euroblock connectors
- Rear cover with integrated cable clamp (strain relief) and optional conduit knockout
- Selectable 8 ohm or 70V/100V operation
- Five year warranty

The smallest member of the D SERIES, the **D4** possesses the advanced features of its larger siblings with performance that belies its small size. Suitable for paging, background music, or to augment larger systems, the D4 is a versatile performer. It installs quickly and provides exceptionally uniform coverage with excellent sonic properties.

Uniform voicing among the D SERIES product family makes for an easy match to the other models in the series, while a host of design innovations set the D4 apart from other products in its size and price range. Featuring genuine coaxial design with separate magnets for the LF and HF drivers, the D4 exhibits reduced distortion and industry-leading sensitivity permitting 3 dB to 6 dB greater output level, while requiring half the amplification power of competing products.

The proprietary **Tru-Phase™** waveguide and perfectly centered driver produce a consistently wide conical polar response up to 16 kHz. Community's patented **Carbon Ring Cone Technology™** increases the effective cone area to further reduce distortion while reinforcing the cone for improved durability.

Exclusive **Drop-Stop™** and **Twist-Assist™** tabs allow single-handed placement to speed installation and reduce labor time. Drop-Stop's spring-loaded legs support the back can on the included tile rails and snap-on C-ring, so that the installer no longer needs to hold the can against the tile while tightening the clamps. Twist-Assist performs a similar function for the baffle assembly: when the loudspeaker back cans are pre-installed into a conduit system for termination at a later date, a simple twist of the baffle into the back can brings the Twist-Assist clips together, supporting the baffle assembly while the installer fastens the screws.

The front-face wattage selector switch enables quick adjustment of 70V/100V tap levels. A variety of installation accessories are available to accommodate different ceiling materials.



# **D SERIES**

# TWO-WAY 4.5-INCH HIGH OUTPUT CEILING MOUNT LOUDSPEAKER







# **SPECIFICATIONS**

SPECIFICATIONS	
Loudspeaker Type:	Two-way, full-range, coaxial ceiling loudspeaker, 8 ohm or 70V/100V operation
Operating Range:	62 Hz - 18.5 kHz
Frequency Response:	85 Hz - 16 kHz (±5 dB)
Max Input Ratings (8 ohm):	60W continuous, 150W program 22 volts RMS, 49 volts momentary peak
Transformer Taps—70V: 100V:	30W, 15W, 7.5W, 3.75W and low impedance 30W, 15W, 7.5W
Distortion—10% Full Power: 500 Hz 2 kHz 8 kHz	2nd Harmonic       3rd Harmonic         0.17%       0.86%         1.83%       0.81%         0.40%       0.07%
<b>1% Full Power:</b> 500 Hz 2 kHz 8 kHz	2nd Harmonic       3rd Harmonic         0.09%       0.37%         0.55%       0.62%         0.21%       0.09%
Sensitivity (1W/1m):	91 dB SPL (120 Hz to 12.5 kHz 1/3 octave bands) 92 dB SPL (250 Hz to 4 kHz speech range)
Maximum Output:	109 dB SPL / 115 dB SPL (peak 8 ohm)
Nominal Impedance:	8 ohms
Minimum Impedance:	7.8 ohms @ 260 Hz
Nominal Coverage:	130° conical (1 kHz to 6 kHz) 140° conical (500 Hz to 6 kHz)
Axial Q / DI:	4 / 6, 500 Hz to 6 kHz
Crossover Frequency:	2 kHz
Recommended Signal Processing:	62 Hz high pass filter
Drivers:	LF 1 x 4.5-inch HF 1 x ¾-inch exit compression driver
Driver Protection:	Self-resetting solid state circuit breaker
Input Connection:	4-position Euroblock connector
Controls:	Front-face wattage / low impedance selector switch
Enclosure:	Corrosion-resistant zinc plated steel
Mounting/Rigging Provisions:	3 steel mounting clamps with 3-inch grip range
Grille:	Powder coated steel with safety line, white finish, paintable
Baffle:	Reflex loaded UL 94V-0 rated ABS
Safety Features:	3 x safety hang points
Safety Agency Ratings:	ETL listed to comply with UL1480, UL2043 and CSA60065. Suitable for use in air handling spaces per NFPA 70 and NFPA 90.
Required Accessories:	Electronic high pass filter
Supplied Accessories:	C-Ring supporting plate, tile support bridge rails, grille, paint mask, cut-out template, flat screwdriver
Optional Accessories:	D45-CATR Can Adapter Ring / Trim Ring D45-NCB New Construction Bracket D-RAIL48-PR Pair of 48" Channel Rails
Dimensions—Width: Depth:	9.768 inches (248.1 mm) bezel diameter 6.788 inches (172.4 mm) can depth
Cutout Diameter:	8.75 inches (222 mm)
Weight:	7.6 lbs (3.4 kg)

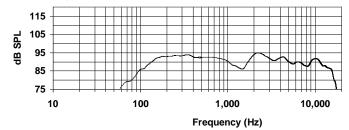
### NOTES:

- 1. Sensitivity: Half space pink noise measurement at 6 ft (1.8 m) at 20% power; extrapolated to 1 meter and an input of 2.83 volts RMS. 2. Watts: All wattage figures are calculated using the rated nominal impedance. 3. Frequency response and sensitivity are half-space measurements.

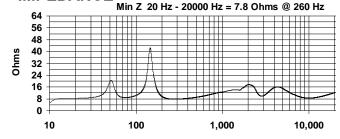
# **D SERIES**

# TWO-WAY 4.5-INCH HIGH OUTPUT CEILING MOUNT LOUDSPEAKER

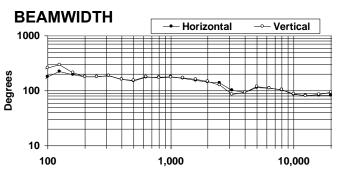
# FREQUENCY RESPONSE



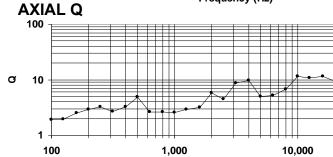
## **IMPEDANCE**



Frequency (Hz)

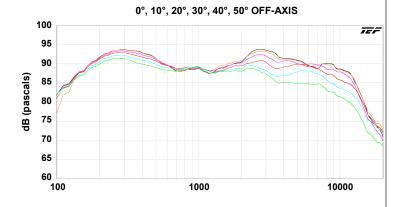


Frequency (Hz)

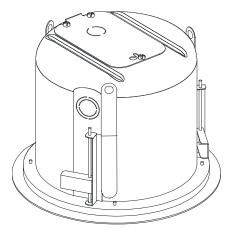


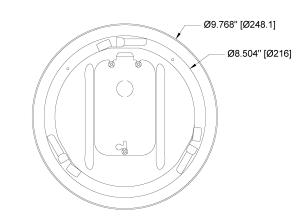
Frequency (Hz)

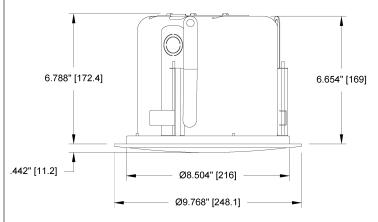
## **DISPERSION DEVIATION**



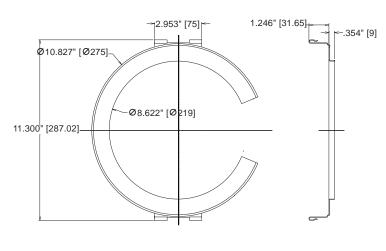
# **DIMENSIONAL DRAWINGS**



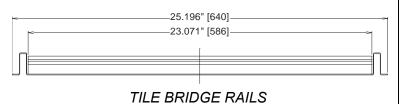




# **INCLUDED ACCESSORIES**

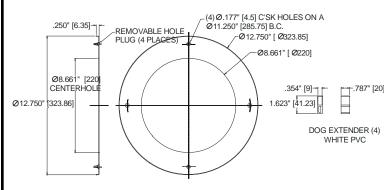




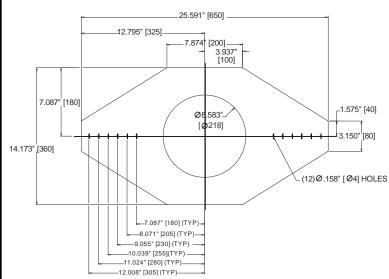


TEMPLATE HOLE
CUTOUT SIZE
Ø8.750" [Ø222mm]

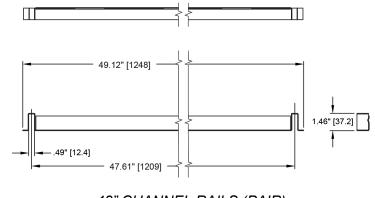
# **OPTIONAL ACCESSORIES**



CAN ADAPTER / TRIM RING



NEW CONSTRUCTION BRACKET



48" CHANNEL RAILS (PAIR)



# **ARCHITECTURAL SPECIFICATIONS**

The loudspeaker system shall be a two-way, full-range ceiling mount system with a 4.5-inch low frequency transducer with patented Carbon Ring Cone Technology™ and a coaxially mounted ¾-inch exit high frequency compression driver. The drivers shall be connected to an integral crossover with a crossover frequency of 2 kHz, with a self-resetting solid state circuit breaker for driver protection. The paintable loudspeaker baffle shall be constructed of UL 94V-0 rated ABS material and include Twist-Assist™ face retainer tabs for easy insertion into the back cans. A paintable steel grille with a durable white powder coat finish shall be included.

The back can provided with the ceiling loudspeaker system, shall be constructed of corrosion-resistant zinc plated steel featuring spring loaded Drop-Stop™ installation assistant tabs. The back can shall include a recessed termination box with a removable locking connector with screw terminals for secure wire termination with "loop through" ability. Strain relief will be provided by a clamping mechanism for use with plenum rated cable or conduit.

The system shall have an amplitude response of 85 Hz to 16 kHz (+/- 5dB) and a low impedance (8 ohm) input capability of 22V RMS. The sensitivity at 1W/1m shall be 91 dB (120 Hz to 12.5 kHz, 1/3 octave bands). The loudspeaker system shall have a conical coverage pattern of 140 degrees from 500 Hz to 6 kHz. The nominal system impedance shall be 8 ohms (in low impedance setting).

The system shall be equipped with a 30W high performance autoformer for use in 70.7V or 100V distributed audio systems, with 30W, 15W, 7.5W and 3.75W taps available in 70.7V distributed systems (30W, 15W and 7.5W taps available in 100V distributed systems). An easily accessible front-face tap selector switch located on the front baffle, which is concealed by the supplied removable grille, shall be available for selecting autoformer and low impedance settings.

A snap-on C-Ring supporting plate and two tile support bridge rails shall be included. The loudspeaker system shall have a bezel diameter of 9.768 inches (248.1mm), a can depth of 6.788 inches (172.4mm) and weigh 7.6 lbs (3.4 kg). There shall be available an optional Can Adapter/Trim Ring for retrofit installations of the loudspeaker system into an existing larger industry back can or into an existing but oversized ceiling hole up to 11 inches (279 mm) in diameter, and an optional New Construction Bracket for installing the loudspeaker system in new construction before drywall or plaster is put into place. An optional pair of 48" (1219mm) channel rails shall also be available to mount the loudspeaker in larger ceiling grids.

The system shall be ETL listed to comply with UL1480, UL2043 and CSA60065 and suitable for use in air handling spaces per NFPA70 and NFPA90.